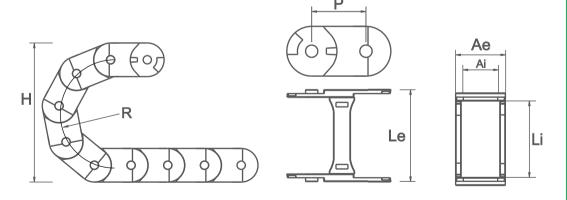


Cable Carrier T100.50 C/R

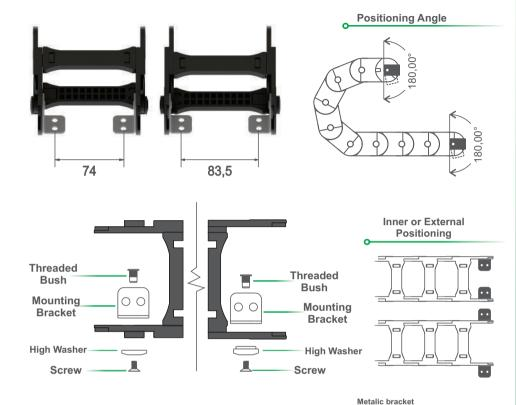


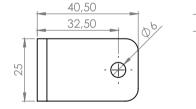
## **Technical Specifications**

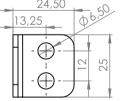


CODE	DESCRIPTION	INNER DIMENSIONS (Li x Ai)	EXTERNAL DIMENSIONS (Le x Ae)	HEIGHT (H)	RADIUS (R)	PITCH (P)	LINKS/ METRO	WEIGHT/ METRO
03698	CABLE CARRIER T100.50.R100mm WITH REINFORCEMENTS	100x50	128X65	270	100	71	14	2195gr
03699	CABLE CARRIER T100.50.R150mm WITH REINFORCEMENTS	100x50	128X65	370	150	71	14	2195gr

## Mounting bracket





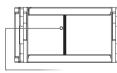




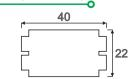
CODE	DESCRIPTION	INNER DIMENSIONS (Li x Ai)	EXTERNAL DIMENSIONS (Le x Ae)
03719	MOUNTING BRACKET SET	100x50	129X65

\*Unit of measurement: milimeters

## Cables Separator (Cód. 03558)



Example of separator position inside of the link



\* Recommended to add 1 separator every 3 links



## **Assembly Plan**





Step 3



**Final Assembly** 



\*Optional wrench is available to help during assembly process (Cód.03684)

