

**Cable Carrier** T125.50, @/R




Opening system that facilitates changes and maintenances of the cables and hoses.

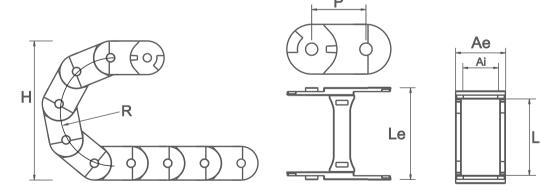
Model with cables separator;

## Model with reinforcing rivets.

\*Recommended for hydraulic cables or for cable carriers with more than 4 meters length.

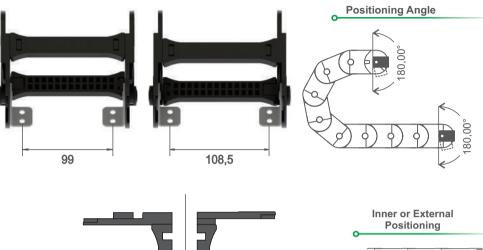


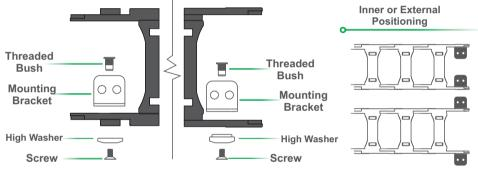
# **Technical Specifications**



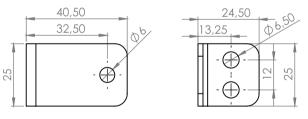
CODE	DESCRIPTION	INNER DIMENSIONS (Li x Ai)	EXTERNAL DIMENSIONS (Le x Ae)	HEIGHT (H)	RADIUS (R)	PITCH (P)	LINKS/ METRO	WEIGHT/ METRO
03700	CABLE CARRIER T125.50.R100mm WITH REINFORCEMENTS	125x50	153X65	270	100	71	14	2340gr
03701	CABLE CARRIER T125.50.R150mm WITH REINFORCEMENTS	125x50	153X65	370	150	71	14	2340gr

# **Mounting bracket**



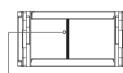


Metalic bracket (drilled)

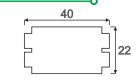


CODE	DESCRIPTION	INNER DIMENSIONS (Li x Ai)	EXTERNAL DIMENSIONS (Le x Ae)			
03720	MOUNTING BRACKET SET	125x50	155X65			
*Unit of measurement: milim						

#### Cables Separator (Cód. 03558)



Example of separator position inside of the link



\* Recommended to add 1 separator every 3 links

**Assembly Plan** 





Step 3



### **Final Assembly**



\*Optional wrench is available to help during assembly process (Cód.03684)

